

Light Intensity Distribution Test

Product Information

Product Name: CT0034520

Operator:

Manufactory:

Test Date: 2017-03-25

Test Condition

Temperature: 30.9 Cels.

Humidity: 60 %

Start Angle: -180 Deg.

End Angle: 180 Deg.

Step Angle: 1 Deg.

Plane Number.: 1

Test Distance: 3 m

Electric Param

Voltage: 236.2 V

Current: 0.097 A

Power: 21.41 W

PF: 0.931

Photometric Param

Maximum Cand. (I_{vm}): 518.58 cd

Max. Cand. Angle(Deg): C=180.0 gama= 1.0

Center Cd(I_{vo}): 518.42 cd

Beam Angle(50%) β : 115.2 deg.

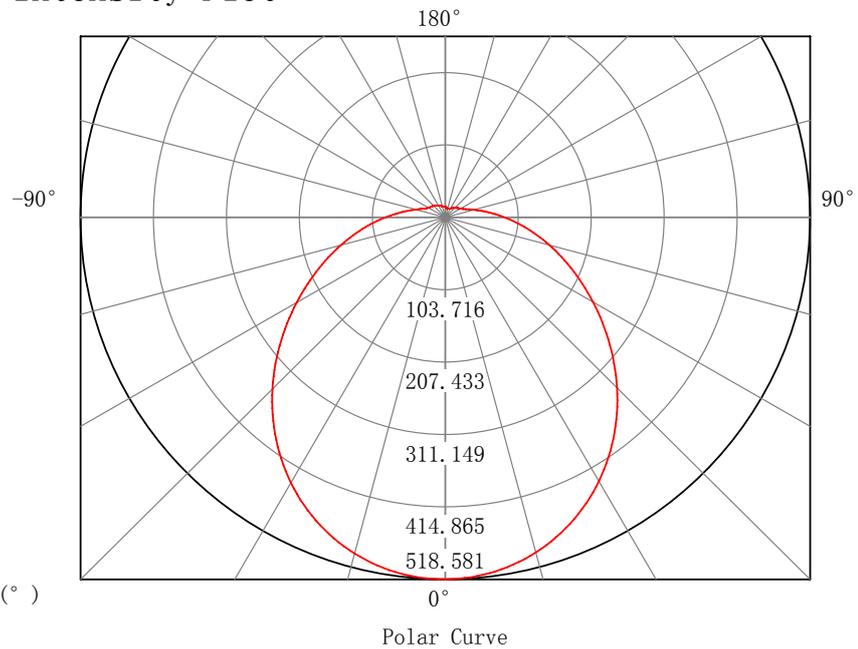
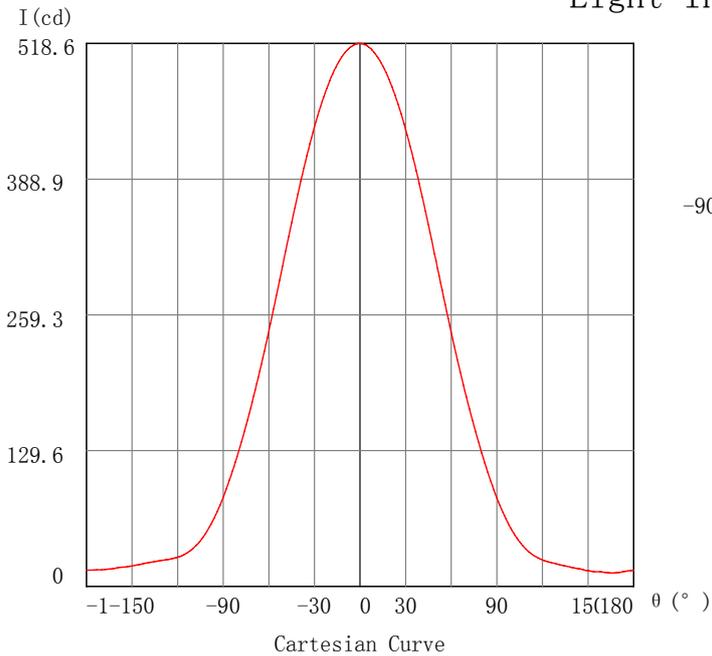
Lumens: 1876.143 lm

Lumen-Effic: 87.629 lm/W

90 Deg. Lumens: 793.234 lm/W

120 Deg. Lumens: 1174.359 lm

Light Intensity Plot



C0-180 ————

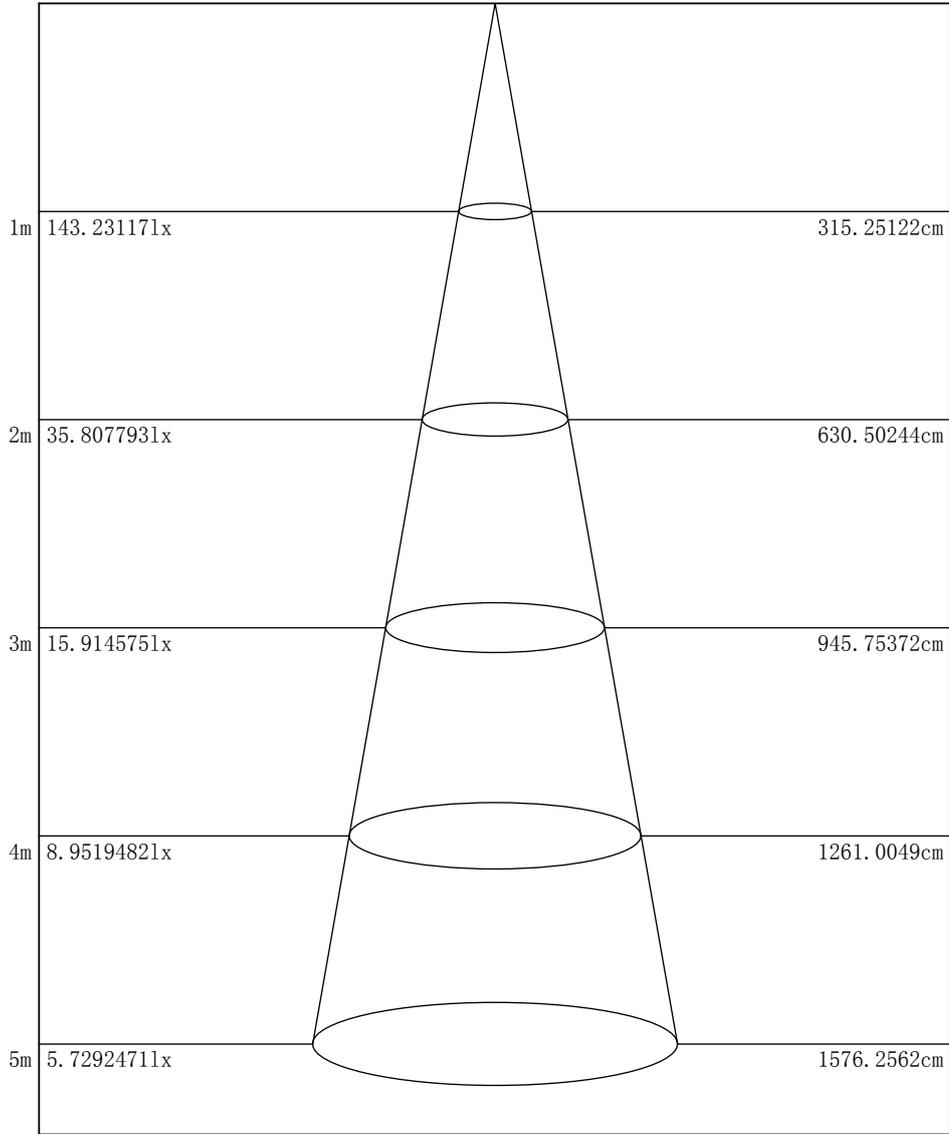
Tabulator: _____

Verifier: _____

Lux-Distance Diagram

Luminous Flux: 1876.143 lm

Beam Luminous Flux: 1117.998 lm



Height Aver. Lux

Beam Ang. =115.2(°)

Beam Dia.

10%Beam Angle= 201.8(°)

50%Beam Angle= 115.2(°)

Tabulator: _____

Verifier: _____

Lighting Intensity Data Table

Ang.	Cand.	Ang.	Cand.	Ang.	Cand.	Ang.	Cand.	Ang.	Cand.	Ang.	Cand.
-180.0	15.36	-146.0	20.57	-112.0	33.76	-78.0	138.29	-44.0	354.58	-10.0	509.80
-179.0	15.46	-145.0	20.87	-111.0	34.84	-77.0	143.36	-43.0	361.18	-9.0	511.59
-178.0	15.51	-144.0	21.19	-110.0	36.05	-76.0	148.57	-42.0	367.63	-8.0	512.90
-177.0	15.53	-143.0	21.57	-109.0	37.37	-75.0	153.84	-41.0	374.52	-7.0	514.39
-176.0	15.57	-142.0	21.87	-108.0	38.74	-74.0	159.21	-40.0	380.71	-6.0	515.42
-175.0	15.61	-141.0	22.15	-107.0	40.28	-73.0	164.76	-39.0	387.15	-5.0	516.37
-174.0	15.70	-140.0	22.42	-106.0	41.91	-72.0	170.25	-38.0	393.47	-4.0	517.32
-173.0	15.75	-139.0	22.66	-105.0	43.73	-71.0	175.97	-37.0	399.47	-3.0	517.89
-172.0	15.77	-138.0	22.92	-104.0	45.66	-70.0	181.73	-36.0	405.60	-2.0	518.19
-171.0	15.80	-137.0	23.17	-103.0	47.70	-69.0	187.52	-35.0	411.50	-1.0	518.58
-170.0	15.85	-136.0	23.41	-102.0	49.85	-68.0	193.52	-34.0	417.16	0.0	518.42
-169.0	15.95	-135.0	23.67	-101.0	52.11	-67.0	199.52	-33.0	422.90	1.0	518.34
-168.0	16.07	-134.0	23.91	-100.0	54.49	-66.0	205.58	-32.0	428.54	2.0	518.06
-167.0	16.19	-133.0	24.17	-99.0	56.99	-65.0	211.91	-31.0	433.76	3.0	517.33
-166.0	16.35	-132.0	24.43	-98.0	59.59	-64.0	218.10	-30.0	439.19	4.0	517.03
-165.0	16.51	-131.0	24.68	-97.0	62.33	-63.0	224.54	-29.0	444.05	5.0	515.90
-164.0	16.66	-130.0	24.92	-96.0	65.23	-62.0	231.03	-28.0	449.16	6.0	514.61
-163.0	16.83	-129.0	25.11	-95.0	68.22	-61.0	237.49	-27.0	453.94	7.0	513.69
-162.0	17.01	-128.0	25.30	-94.0	71.41	-60.0	244.16	-26.0	458.48	8.0	512.06
-161.0	17.26	-127.0	25.52	-93.0	74.69	-59.0	250.93	-25.0	463.13	9.0	510.44
-160.0	17.55	-126.0	25.74	-92.0	78.07	-58.0	257.60	-24.0	467.19	10.0	508.67
-159.0	17.83	-125.0	26.01	-91.0	81.62	-57.0	264.55	-23.0	471.45	11.0	506.55
-158.0	18.09	-124.0	26.29	-90.0	85.27	-56.0	271.27	-22.0	475.54	12.0	504.45
-157.0	18.29	-123.0	26.64	-89.0	89.15	-55.0	278.26	-21.0	479.12	13.0	502.29
-156.0	18.42	-122.0	27.02	-88.0	93.08	-54.0	285.20	-20.0	483.01	14.0	499.56
-155.0	18.47	-121.0	27.41	-87.0	97.17	-53.0	292.11	-19.0	486.41	15.0	496.97
-154.0	18.58	-120.0	27.82	-86.0	101.39	-52.0	299.17	-18.0	489.71	16.0	494.03
-153.0	18.78	-119.0	28.28	-85.0	105.60	-51.0	306.00	-17.0	492.94	17.0	491.11
-152.0	19.01	-118.0	28.78	-84.0	109.99	-50.0	313.16	-16.0	495.73	18.0	487.88
-151.0	19.28	-117.0	29.39	-83.0	114.47	-49.0	320.19	-15.0	498.47	19.0	484.30
-150.0	19.55	-116.0	30.07	-82.0	118.99	-48.0	327.02	-14.0	501.22	20.0	480.93
-149.0	19.79	-115.0	30.87	-81.0	123.67	-47.0	334.00	-13.0	503.49	21.0	477.07
-148.0	20.05	-114.0	31.76	-80.0	128.41	-46.0	340.89	-12.0	505.94	22.0	473.25
-147.0	20.30	-113.0	32.70	-79.0	133.25	-45.0	347.63	-11.0	507.90	23.0	469.22

Tabulator: _____

Verifier: _____

 Lighting Intensity Data Table---Continue

Ang.	Cand.	Ang.	Cand.	Ang.	Cand.	Ang.	Cand.	Ang.	Cand.	Ang.	Cand.
24.0	464.96	51.0	303.69	78.0	137.45	105.0	42.47	132.0	20.41	159.0	13.75
25.0	460.52	52.0	296.76	79.0	132.54	106.0	40.60	133.0	20.07	160.0	13.56
26.0	456.16	53.0	289.92	80.0	127.58	107.0	38.90	134.0	19.75	161.0	13.36
27.0	451.40	54.0	282.87	81.0	122.85	108.0	37.29	135.0	19.48	162.0	13.19
28.0	446.61	55.0	276.10	82.0	118.11	109.0	35.77	136.0	19.19	163.0	13.08
29.0	441.70	56.0	269.24	83.0	113.49	110.0	34.35	137.0	18.88	164.0	12.88
30.0	436.37	57.0	262.40	84.0	109.03	111.0	32.98	138.0	18.55	165.0	12.72
31.0	431.17	58.0	255.63	85.0	104.62	112.0	31.76	139.0	18.18	166.0	12.72
32.0	425.74	59.0	249.03	86.0	100.37	113.0	30.65	140.0	17.84	167.0	12.83
33.0	420.16	60.0	242.32	87.0	96.22	114.0	29.62	141.0	17.54	168.0	12.95
34.0	414.59	61.0	235.82	88.0	92.12	115.0	28.73	142.0	17.26	169.0	13.05
35.0	408.66	62.0	229.23	89.0	88.24	116.0	27.96	143.0	17.08	170.0	13.17
36.0	402.87	63.0	222.93	90.0	84.42	117.0	27.25	144.0	16.96	171.0	13.35
37.0	396.85	64.0	216.53	91.0	80.81	118.0	26.54	145.0	16.67	172.0	13.68
38.0	390.54	65.0	210.31	92.0	77.32	119.0	25.89	146.0	16.17	173.0	14.05
39.0	384.42	66.0	204.23	93.0	73.90	120.0	25.28	147.0	15.74	174.0	14.36
40.0	377.92	67.0	198.08	94.0	70.63	121.0	24.70	148.0	15.40	175.0	14.51
41.0	371.66	68.0	192.20	95.0	67.49	122.0	24.19	149.0	15.12	176.0	14.69
42.0	365.16	69.0	186.31	96.0	64.38	123.0	23.73	150.0	14.87	177.0	14.83
43.0	358.42	70.0	180.54	97.0	61.47	124.0	23.29	151.0	14.66	178.0	15.01
44.0	351.85	71.0	174.96	98.0	58.65	125.0	22.94	152.0	14.49	179.0	15.17
45.0	345.16	72.0	169.28	99.0	55.98	126.0	22.57	153.0	14.30	180.0	15.30
46.0	338.25	73.0	163.81	100.0	53.44	127.0	22.23	154.0	14.03		
47.0	331.50	74.0	158.37	101.0	50.97	128.0	21.89	155.0	13.89		
48.0	324.56	75.0	153.01	102.0	48.65	129.0	21.55	156.0	13.90		
49.0	317.53	76.0	147.71	103.0	46.45	130.0	21.20	157.0	13.93		
50.0	310.89	77.0	142.63	104.0	44.38	131.0	20.81	158.0	13.87		

Tabulator: _____

Verifier: _____